Catalogue 2022

ENGLISH VERSION



iononsor

Creek Shant Comerco





How the UnitronGroup envisions the future.

Innovation Collaboration Sustainability



our flexible team offers you for **every evolution** a **custom made solution**

Innovation in every vein

Innovation is incorporated into our entire corporation. For us, innovation means doing our own research and investing in R&D to market unique products. This makes us often the first ones in the market and it ensures our customers that their solution is state-ofthe-art and will give them a competitive advantage. Automation and robotisation play an important role in manufacturing though we also offer manual assembly, or a mix of both.

Don't go at it alone

To innovate, you need a combination of different skill sets and expertises. That's why UnitronGroup specialised in hardware RF design and with our own manufacturing capacity - collaborates with different knowledge partners. Both suppliers and chip vendors as universities and research centers, have helped us reach new heights for our customers.

Practice what you preach

Innovation and sustainability are present at every level of our company. UnitronGroup is a second generation family business, supporting many local youth initiatives, sport clubs and good causes. For our packaging we are evolving away from single use plastics, towards cardboard and paper. We are fueled by green energy and are currently electrifying our car park, fading out diesel cars.

Elisabeth Lamaire & Philippe Lamaire Managing Directors











About the Johansson brand

World famous high quality TV equipment since 1962

The technology market keeps moving forward. So does Johansson, with a range of over 250 telecommunication, multimedia and IoT solutions. Currently selling in more than 70 countries, we reach tens of millions of TV viewers on a daily basis. Perhaps even you?

Patented innovations that will boost your business

The Profiler Revolution proves that we revolutionized the terrestrial filter-amplifier technology, making us the reference in the market. Johansson is also the market leader for other technologies, such as dSCR, wideband distribution and RED-compliant 5G amplifiers. As a market leader in multiple technologies, we take technology to higher levels, setting new standards and offering the best solutions all over the globe.

All Johansson branded products are developed, manufactured and distributed by UnitronGroup. This provides our customers with a quality label for state-of-the-art technology and reliability that has been recognized in the industry for over 55 years.

Offering you high quality. Today, tomorrow and beyond

Since our origins as masters in RF solutions, we have evolved and expanded our engineering team with highly skilled software and mechanical designers. This unrivalled expertise in reception and signal treatment for satellite and terrestrial TV signals guarantees our customers that buying a Johansson product is buying a state-of-the-art piece of electronic equipment that will last for years.



In this catalogue



- 07 Profiler Revolution
- 13 Fiber Optical Distribution
- 23 Satellite and dSCR Distribution
- 41 Wideband Distribution
- 53 Compact and Modular Headends
- 69 Amplifiers and Distribution Accessories



Profiler Revolution

Revolutionary and patented technology

The market leading and **patented Johansson Profilers** are a range of programmable filteramplifiers. The signals coming from multiple antennas can be combined, filtered, amplified and converted. This offers the best possible signal for distribution of TV throughout the building. The profilers are very flexible and can be configured to your specific needs.

We proudly present you our Profiler Revolution. This amazing range of products has no equivalent on the market. The revolutionary technology will make your terrestrial installations much more successful.

Profiler Revolution 6700



The **Johansson Profiler Revolution** has no equivalent on the market due to its revolutionary technology. As the market leader in digital terrestrial programmable filter **amplifier technology**, the Profiler Revolution has already been sold in more than 30 countries.

- Programmable terrestrial filter amplifier
- 5 inputs: 4 VHF(DAB)/UHF and 1 FM
- Read-out of input level strength: no need for field strength meter
- Can process and convert more than 50 channels (32 filters)
- Can process S-Band output channels
- Sharpest filters on the market (50 dB on adjacent channels)
- Real-time AGC on all individual multiplexes (>75 dB)
- Flex matrix: complete flexibility in assigning filters from any input
- Made in Europe, for worldwide application
- The Profiler Revolution facilitates straightforward configuration
- And is the most cost-efficient Profiler on the marketConfiguration possible in different languages
- (English, French, Italian, Spanish)
- 6700 with SAT input: Ref. 6702 (see SAT specs)

DC Load current: 300 mA

Specifications 6700(UK)

Inputs	-	4 VHF/UHF + 1FM			
Outputs	-	1 main (FM-VHF-S-UHF) + 1 test port (-30dB)			
Frequency range	MHz	FM: 88 - 108 VHF: 174 - 240 UHF: 470 - 8	362		
LTE Protection	MHz	Automatic selection: 694, 790 or OFF			
Input level	dBµV	FM: 37 - 77 VHF: 37* - 109 UHF: 37* - 10	09 (* For 64QAM with code rate 3/4)		
FM output power (60dB/IM3)	dBµV	113			
VHF/UHF output power (60 / 36 dB/IM3)	dBµV	120 / 131			
VHF/UHF output power with 1 / 6 / 15 / 32 MUX	dBµV	118 / 113 / 109 / 106			
Conversion	-	Yes (from any VHF-UHF channel to any VHF-S-	UHF channel)		
Add channels	-	Per 1, 2, 3, 4, 5 or 6 MUXes			
Number of channels	-	More than 50 (32 filters)			
Gain	dB	FM: 35 VHF: >75 UHF: >75			
Gain adjustment	dB	FM: 20 I VHF/UHF: Channel AGC			
General attenuator	dB	20			
VHF/DAB attenuator	dB	15			
Slope adjustment	dB	15			
Noise figure	dB	7			
Selectivity	dB/1MHz	50			
Output MER	dB	VHF: 35 UHF: 35	SAT specs 6702		
ESD protection	-	All inputs	Frequency range: 950 - 2400 MHz		
Remote voltage for preamp	V	12 or 24	Input level: 40 - 95 dBµV		
Remote current	mA	100 (total for the 4 inputs)	Output power (-35dBc/IM3 2 carriers): 119 dBp		
SD port	-	Yes (for copy configuration)	Gain: 40 dB		
Operating temperature	°C	-5 to +50	Gain adjustment: 20 dB		
Power Supply Power Consumption	Vac W	100 - 240 15	Noise figure: 8 dB		
Dimensions	mm	217 x 165 x 59	Slope adjustment: 12 dB		
Weight	kg	0,8	Selectivity: 40 dB (@ 862 MHz)		
	5		DC @ SAT input: 13V/18V/Bypass & 0/22kHz		

8

Profiler Revolution Lite 6701





The **Johansson Profiler Revolution Lite** has no equivalent on the market due to its revolutionary technology. As the market leader in digital terrestrial programmable filter **amplifier technology**, the Profiler Revolution has already been sold in more than 30 countries.

- Programmable terrestrial filter amplifier
- 5 inputs: 4 VHF(DAB)/UHF and BI+FM
- Read-out of input level strength: no need for field strength meter
- Can process and convert more than 50 channels
- Can convert a wide selection of channels
- Sharpest filters on the market (50 dB on adjacent channels)
- Real-time AGC on all individual multiplexes (>65 dB)
- Flex matrix: complete flexibility in assigning filters from any input
- Made in Europe, for worldwide application
- The Profiler Revolution facilitates straightforward configuration and is the most cost-efficient Profiler on the market
- Configuration possible in different languages (English, French, Italian, Spanish)

Specifications 6701

Inputs	-	4 VHF/UHF + BI+FM
Outputs	-	1 main (BI+FM-VHF-UHF) + 1 test port (-30dB)
Frequency range	MHz	BI+FM: 88 - 108 VHF: 174 - 240 UHF: 470 - 862
LTE Protection	MHz	Automatic selection: 694, 790 or OFF
Input level	dBµV	BI+FM: 37 - 77 VHF: 37* - 109 UHF: 37* - 109 (* For 64QAM with code rate 3/4)
BI+FM output power (60dB/IM3)	dBµV	113
VHF/UHF output power (60 / 36 dB/IM3)	dBµV	117 / 128
VHF/UHF output power with 1 / 6 / 15 / 32 MUX	dBµV	113 / 110 / 107 /104
Conversion	-	Yes (from any VHF-UHF channel to any VHF-UHF channel)
Add channels	-	Per 1, 2, 3, 4, 5 or 6 MUXes
Number of channels	-	More than 50 (32 filters)
Gain	dB	BI+FM: 35 VHF: >75 UHF: >75
Gain adjustment	dB	BI+FM: 20 I VHF/UHF: Channel AGC
General attenuator	dB	20
VHF/DAB attenuator	dB	15
Slope adjustment	dB	15
Noise figure	dB	7
Selectivity	dB/1MHz	50
Output MER	dB	VHF: 35 UHF: 35
ESD protection	-	All inputs
Remote voltage for preamp Remote current	V mA	12 or 24 100 (total for the 4 inputs)
SD port	-	Yes (for copy configuration)
Operating temperature	°C	-5 to +50
Power Supply Power Consumption	Vac W	100 - 240 15
Dimensions	mm	217 x 165 x 59
Weight	kg	0,8

SW.1.7.0

Profino Revolution Plus 6711





The **Johansson Profino Revolution Plus** has no equivalent on the market due to its revolutionary technology. As the market leader in digital terrestrial programmable filter **amplifier technology**, the Profino Revolution has already been sold in more than 30 countries.

- Programmable terrestrial filter amplifier
- 4 inputs: 1 FM + 1 DAB/VHF + 2 UHF
- Read-out of input level strength: no need for field strength meter
- Can process and convert 30 channels
- Sharpest filters on the market (50 dB on adjacent channels)
- Real-time AGC on all individual multiplexes
- Flex matrix: complete flexibility in assigning filters from any input
- The Profino Revolution Plus facilitates straightforward configuration and is the most cost-efficient Profiler on the market
- Equalize and optimize terrestrial signals for your optical installation (70 dBµV output power is optimal: you might use the test port (-30 dB)

DC Load current: 300 mA

- 6711 with SAT input: Ref. 6713 (see SAT specs)

Specifications 6711(UK)

Inputs	-	1FM + 1 DAB/VHF + 2 UHF			
Outputs	-	1 main (FM-DAB-VHF-UHF) + 1 test port (-30	dB)		
Frequency range	MHz	FM: 88 - 108 VHF: 174 - 240 UHF: 470 -	862		
LTE Protection	MHz	Automatic selection: 694, 790 or OFF			
Input level	dBµV	FM: 37 - 77 VHF: 37* - 109 UHF: 37* -	109 (* For 64QAM with code rate 3/4)		
FM output power (60dB/IM3)	dBµV	113			
VHF/UHF output power (60 / 36 dB/IM3)	dBµV	114 / 125			
VHF/UHF output power with 1 / 6 / 15 MUX	dBµV	108 / 107 / 105			
Conversion	-	Yes (from any VHF to VHF channel or from an	ny UHF to UHF channel)		
Add channels	-	Per 1, 2, 3, 4, 5 or 6 MUXes			
Number of channels	-	More than 50 (15 filters)			
Gain	dB	FM: 35 VHF: >60 UHF: >60			
Gain adjustment	dB	FM: 20 I VHF/UHF: Channel AGC			
General attenuator	dB	20			
VHF/DAB attenuator	dB	15			
Noise figure	dB	7			
Selectivity	dB/1MHz	50			
Return Loss	dB	10	SAT specs 6713		
Output MER	dB	VHF: 35 I UHF: 35	Frequency range: 950 - 2400 MHz		
ESD protection	-	All inputs	Input level: 40 - 95 dBµV		
Remote voltage for preamp Remote current	V mA	12 or 24 100 (total for the 4 inputs)	Output power (-35dBc/IM3 2 carriers): 119 dBµ Gain: 40 dB		
Operating temperature	°C	-5 to +50	Gain adjustment: 20 dB		
Power Supply Power Consumption	Vac W	100 - 240 15	Noise figure: 8 dB		
Dimensions	mm	217 x 165 x 59	Slope adjustment: 12 dB		
Weight	kg	0,8	Selectivity: 40 dB (@ 862 MHz)		
SW.1.7.0			DC @ SAT input: 13V/18V/Bypass & 0/22kHz		
JVV. 1. 7. O			DC Load ourrent: 200 mA		



Sharpest filters in the market




Fastest installation

Patented technology

Sold in over 50 countries

5 star excellent rating



Fiber Optical Distribution

New fiber distribution range

We proudly present our new **fiber distribution range**: an easy-to-install solution to equip buildings with a fiber system or to replace traditional coaxial systems by a compact fiber system. This results in longer distance reach, lower signal degradation and lower equipment costs. These budget friendly products solve cable losses in large MDU's, ideal for high buildings, tourist areas, compounds, etc.

We offer an end-to-end solution starting from the LNB over fiber to the STB. Our range includes:

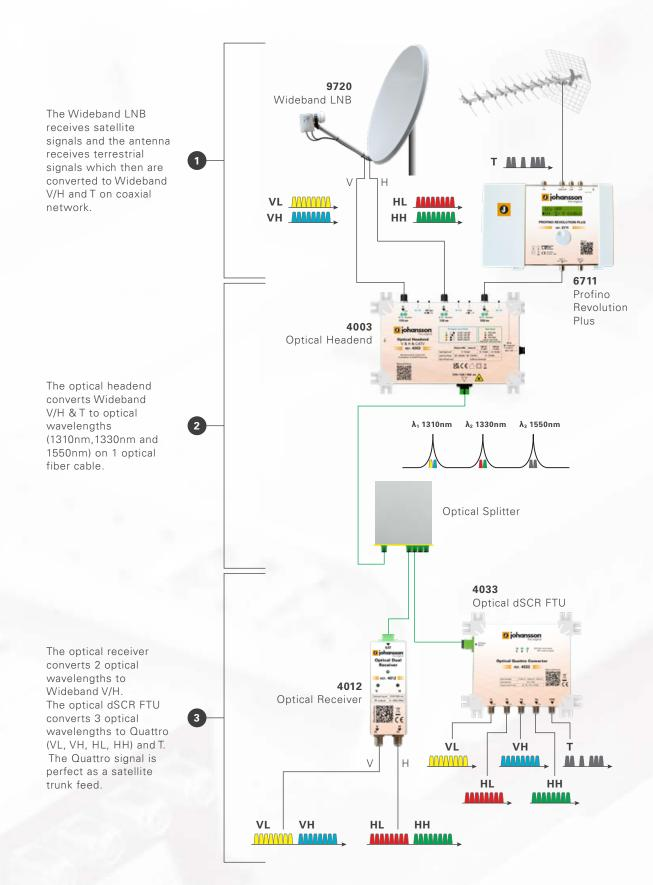
- Fiber Headends with satellite wideband and terrestrial/CATV inputs
- Fiber Receivers with satellite wideband and terrestrial outputs
- Fiber Termination Units with integrated SCR technology

The system is compatible with our new range of wideband dSCR multiswitches. It supports huge installations.

All our products are compatible with single mode SC/APC cables.


Compared to other solutions in the market, we offer higher signal quality over more splits. Without a doubt, our satellite fiber distribution range will improve your installations.

Fiber Optical Distribution: How it works



Fiber Optical Distribution

Optical Headend 4002 - 4003 - 4005 - 4006



The new **Optical Compact Headend** converts Wideband/ CATV signals to multiple optical wavelengths. Thanks to built-in Automatic Gain Control (AGC) and Automatic Slope Control (ASC), the output signal is of optimal quality for your optical distribution system. The Optical Transmitters are suited for many types of optical systems: up to 64 splits, up to 128 splits and even more than 2000 splits!

4002

- 2 Satellite (Wideband / Quattro) inputs
- 1310 13330nm
- AGC & ASC

4003

- 2 Satellite (Wideband / Quattro) and 1 CATV (47 – 1218 MHz) input
- 1310-1330-1550nm
- AGC & ASC

4005

- 1 Full band (47-2340 MHz) input
- 1550nm

4006

- 2 Full band (47-2340 MHz) inputs
- 1310-1330nm

Specifications 4002 - 4003 - 4005 - 4006

		4002	4003	4005	4006
RF Inputs (F-connector)	-	2 x Satellite (Wideband / Quattro)	2 x Satellite (Wideband / Quattro) 1 x CATV	1 x RF (Full band)	2 x RF (Full band)
Input frequency SAT	MHz		290 - 2340 950 - 2150	-	Full band: 47 - 2340
Input frequency CATV/RF	MHz	-	47 - 1218	47 - 2340	-
Optical output (SC/APC)	-		1		
Optical output wavelengths	nm	1310 - 1330	1310 - 1330 - 1550	1550	1310 - 1330
Optical output power	dBm	+9 (per wavelength)			
Input level SAT (per Transponder)	dBµV	75 - 95		-	80
Input level CATV/RF (per Transponder)	dBµV	-	55 - 75 (≤ 4 splits) 65 - 85 (> 4 splits)	70	-
DC supply	-		18-20V /	400mA	
DC supply CATV/RF	-	-	12V / 2	200mA	-
Automatic Gain Control	dB	1	5		
Automatic Slope Control	dB	1	0		-
Power consumption	W		Max	30	
DC input	-		18-20 V / 1.	5A (F-type)	
Power supply	-	Use a 20V / 3,25A Power Supply (Ref. 2460) Not included with product			
Operating temperature range	°C		-10 tc	+50	
Dimensions	mm	221 x 141 x 50			
Weight	kg		0.	8	



Single, dual or triple receiver

The **optical receiver** is developed for the transmission of wideband signals in medium and large Fiber Optic systems. The Optical receiver can convert one, two or three wavelengths.

Optical Receiver 4011 - 4012 - 4013



The **optical receiver** is developed for the transmission of wideband signals in medium and large Fiber Optic systems. The Optical receiver can convert one, two or three wavelengths. Ref. 4011 (Optical Single Receiver) converts 1550nm to Satellite or Terrestrial signal. Ref. 4012 (Optical Dual Receiver) converts 1310 + 1330 nm to wideband V/H; Ref. 4013 (Optical Triple Receiver) converts 1310 + 1330 + 1550 nm to wideband V/H and Terrestrial signal.

- Optical input level: -15 to +4 dBm
- Frequency range: 5 2400 MHz
- High reception quality even with high split ratios
- Powering via V or H output (12V 20V)
- AGC to boost signal level
- Optical wavelengths: 1310nm (V), 1330nm (H), 1550nm (T)
- Compatible with Johansson wideband Multiswitches (e.g. 9775, 9754, 9758, 9734, etc.) with double F male adaptors or jumpercables
- Up to 128 passive splits
- Power supply: Ref. 2462 (optional)
- Power inserter: Ref. 9669 (optional)

Specifications 4011 - 4012 - 4013

		4011	4012	4013	
Optical inputs	-		1		
RF outputs	-	1	2	3	
Optical wavelength	nm	1550	1310 1330	1310 1330 1550	
Terrestrial output frequency range	MHz	5 - 1008			
Satellite output frequency range	MHz	5 - 2400			
Optical input level	dBm	-15 to +4			
RF output level per Tr. (AGC)	dBµV	80			
Signal presence indicator	-	Green LED per wavelength			
Return loss	dB		10		
Optical connector type	-		SC / APC		
RF connector	-		75 Ohm F type (Female)		
Power consumption	W	1	2	3	
Power supply	VDC	12 - 20 (via DC port (F-type))	12 - 20 (via V or	H port (F-type))	
Power indicator	-		Green LED		
Operating temperature range	°C		-20 to +55		
Dimensions	mm	36 x 45 x 125	36 x 45 x 125	56 x 45 x 125	
Weight	kg	0.110	0.110	0.165	

dSCR/legacy 4031 - 4032 - 4033




This unique **dSCR/legacy Optical Convertor** with high output power has been developed to help installers overcome low signal quality in satellite fiber installations. This easy to use product can be used in dSCR/Quad or Quattro mode.

- Unique product in the market with high output power
- Optical wavelengths: 1310nm (V), 1330nm (H),
- 1550nm (T)
- Optical input level: -14 to +4 dBm
- 4031: 3 outputs: 2 dSCR/legacy/TERR. + 1 TERR.
- 4032: 5 outputs:
- Quad mode: 4 x dSCR/Legacy with TERR.
- Quattro mode: VL, HL, VH, HH, TERR
- 4033: 5 outputs: Quattro: VL, HL, VH, HH, TERR
- AGC on all output ports
- Signal quality indicator per wavelength
- Energy efficient
- Power supply: 20V via DC IN or from STB (optional ref. 2462)
- Can be used in systems with up to 128 splits
- Power supply: Ref. 2462 (optional)

Specifications 4031 - 4032 - 4033

		4031	4032 QUATTRO MODE	4032 QUAD MODE	4033	
Optical inputs	-			1		
RF outputs	-	3 (2 dSCR/Legacy with TERR. + 1 TERR.)	5 (V _L , H _L , V _H , H _H , T)	4 (dSCR/legacy with TERR.)	5 (V _L , H _L , V _H , H _H , Т	
Optical wavelength	nm		1310 1330 1550			
Terrestrial output frequency range	MHz		40 -	790		
Satellite output frequency range	MHz		950 -	- 2150		
Optical input level	dBm		-14	to +4		
Signal presence indicator	-	Green LED per wavelength				
dCSS/dSCR UBs	-	2 x 16	-	4 x 16	-	
Output level dSCR/Legacy (AGC)	dBµV		80			
Output level TERR. (AGC)	dBµV	70	70	65	70	
Return loss	dB		T	10		
Optical connector type	-		SC /	APC		
Output connector type	-		75 ohm F t	ype (female)		
Band and polarity selection	-		DiSEqC 1.0 (unidirectional) DiSEqC 2.0 (bidirectional) Standard EN50494/EN50607 SKY UK protocol Universal LNB Voltage & Tone			
Power consumption	W	5	8	8	6	
Power supply via DC IN	VDC		2	20		
Power supply via output (STB)	VDC		12	- 20		
Power indicator	-		Green LED		-	
Selection Quad or Quattro mode	-	-	Via s	witch	-	
Operating temperature range	°C		-20 t	o +55		
Dimensions	mm		166 x 1	136 x 50		
Weight	kg	0.310	0.5	500	0.310	



Compact Satellite Convertor 9780



The 9780 is the **new generation converter** for satellite signals to be used in MDU's. The compact plug-and-play module has a straightforward and easy configuration. Perfect for equalizing and optimizing satellite transponders as input for your optical headend.

- Programmable satellite IF converter
- Up to 32 DVB-S/S2 transponders
- 4 satellite inputs (Quattro/Quad/Wideband LNB)
- Realtime AGC on all individual transponders
- Read-out of input level strength: no need for field strength meter
- 110 dBµV output level
- Auto-tuning functionality
- Can be used in systems with up to 128 splits
- SD card slot for copy configuration
- Variant with ethernet access and web interface: 9780ETH

Full specifications at page 33

Fiber Distribution Accessories Optical PLC Splitters 4040 - 4041 - 4042 - 4043



1 SC/APC to x SC/APC 1260 - 1650 nm

- Ref. 4040: 2-way
- Ref. 4041: 4-wayRef. 4042: 8-way
- Ref. 4043: 16-way

Optical Cables 4050 - 4051 - 4052 - 4053



Patch cord in and out SC/APC

- Ref. 4050: 1 m
- Ref. 4051: 10 m
- Ref. 4052: 50 m
- Ref. 4053: 100 m



In and out SC/APC

- Ref. 4060: 5 dB - Ref. 4061: 10 dB

- Ref. 4062: 15 dB

Configure your next Fiber project!

We developed an optical configurator to help you prepare your installations. The advanced but user friendly platform will give you insight in the output signal and optimal set-up of your project. In a few easy steps, you'll know how your next fiber project should be executed.




Complete your **configuration Simulate** your installation **Calculate signal quality** in your system



Get your order list

www.ucloudserver.com







Satellite and dSCR Distribution

Market leading dSCR technology

Multiswitches are a key element in the **distribution of satellite** signals over coaxial cable throughout big buildings. In many cases there is only one coax cable available from the technical riser to the apartment.

Unitron offers a wide range of multiswitches with integrated 'Digital SCR' technology. With those multiswitches, you can connect multiple set-top boxes for multi-room applications to numerous satellites using one coax cable only!

By enabling Single Cable Router mode in Unitron's "Johansson SCR multiswitch", we simplify the deployment and lower the overall cost of satellite service installation.

Over the last years, Johansson Multiswitches have been **sold in over 40 countries**. This has made Unitron market leader in dSCR technology. To meet your unique system requirements, custom software solutions are available.

dSCR Multiswitch 9731 - 9732



Unitron offers a **wide range of multiswitches** with integrated 'SCR' technology. With those multiswitches, you can connect multiple set-top boxes for multi-room applications to numerous satellites using one coaxial cable only!

- Up to 16 UBs per SCR Output
- Supports all SCR standards
- Ultra compact housing
- Trunk output for cascading multiple products
- Available for different operator user bands

Specifications 9731 - 9732

		9731	9732		
Trunk inputs	-	4			
Trunk outputs	-	4			
Frequency	MHz	950 - 2150			
Trunk loss	dB	3			
dCSS/dSCR outputs	-	1	2		
dCSS/dSCR output connector	-	75 Ohm F type (Female)			
dCSS/dSCR UBs	-	16	16 + 16		
dCSS/dSCR output level	dBµV	85			
Return loss	dB	≥8 (typ 12)			
Tap loss	-	Not applicable, AGC (Automatic Gain Control)			
Band and polarity selection	-	DiSEqC 1.0 (unidirectional) DiSEqC 2.0 (bidirectional) Standard EN50494/EN50607 SKY UK standard			
Max DC current consumption	mA	<300 @13V	<320 @13V		
Power supply	-	From STB, power inse	erter or trunk (VL)		
Power inserter (2460 + 9669 available separately)	-	3A max, 20V			
Dimensions	mm	90 x 80 :	x 40		

dSCR Multiswitch 9733 - 9734 - 9736



The 9734 has 4 satellite wideband input (for 1 quattro or 2 wideband LNB), passive terrestrial diplexer, 2 outputs with each 16 user bands.

- Input for 1 universal LNB or 2 wideband LNBs (switchable)
- Up to 16 UBs per SCR output
- Auto detection for SCR and Legacy Mode
- Possibility to convert wideband inputs into Legacy outputs
- Support all SCR Standards
- Compatible with all Legacy STBs
- Passive terrestrial/cable diplexer
- Low power Sleep Mode
- Ultra compact housing
- Trunk output for cascading multiple products
- Available for different operator user bands
- Ref. 9736: 2 wideband satellite inputs, 2 satellite trunk outputs, 2 outputs with each 16 User Bands

Specifications 9733 - 9734 - 9736

		9733	9734	9736
Trunk inputs	-	4 + 1		2
Trunk outputs	-	4 -	+ 1	2
Trunk frequency	MHz	5 - 862 / 2	290 - 2340	290 - 2340
STB output frequency	MHz	5 - 862 / 9	950 - 2150	950 - 2150
Trunk loss	dB		1	2
dCSS/dSCR outputs	-		1	2
dCSS/dSCR output connector	-		75 Ohm F type (Female)	
dCSS/dSCR UBs	-	1	6	16 + 16
dCSS/dSCR output level	dBµV	85		
Return loss	dB	≥8 (typ 12)		
Tap loss	-	Not applicable, AGC (Automatic Gain Control)		
Terrestrial/Cable loss	dB	-7 typical	-11 typical	-
Band and polarity selection	-	Universal LNB Voltage & Tone DiSEqC 1.0 (unidirectional) DiSEqC 2.0 (bidirectional) Standard EN50494/EN50607 SKY UK standard		
Max DC current consumption	mA		<350 @13V	
Power supply	-	From STB, power inserter or trunk (VL&VH)		
Power inserter (2460 + 9669 available separately)	-	3A max, 20V		
Dimensions	mm		92 × 90 × 40	

SCR Stacker 9738



The **SCR Stacker** is the perfect solution to upgrade an old single satellite STB system to an SCR-compatible dual input receiver (PVR) or 2 separate SCR-compatible set-top boxes. The advantage of using the 9738 is that no additional cable is needed to connect the second tuner. The product stacks both transponders on 1 cable.

- Use with Universal LNBs (f.i. 2 single LNBs or 2 ports of a quad LNB) or 2 ports of a multiswitch
- Powers the LNB or multiswitch from the STB or from an additional
- Power supply (ref. 2462)
- Supports the following standards:
 - EN50494/SCR standard (DiSEqC 1.0)
 - EN50607/dCSS/dSCR standard (DiSEqC 2.0)

Specifications 9738

Inputs	-	2 ports satellite, combined with terrestrial on port 1
Input frequency	MHz	Userbands: 1-2: 1076 - 1178 Userbands: 3-4: 1280 - 1382 Userbands: 5-6: 1284 - 1400 Userbands: 7-8: 1210 - 1420
STB output frequency	MHz	5 - 862 / 950 - 2150
dCSS/dSCR outputs	-	1 SCR
dCSS/dSCR output connector	Ohm	75 F type (Female)
dCSS/dSCR UBs	-	2 on SCR output
dCSS/dSCR output level	dBµV	86
Satellite input power level	dBµV	64 to 94
Return loss	dB	≥8 (typ 12)
Tap loss SCR	dB	Not applicable, AGC (Automatic Gain Control)
Terrestrial/Cable loss	dB	-7 typical
Band and polarity selection	-	DiSEqC 1.0 (unidirectional) DiSEqC 2.0 (bidirectional) Standard EN50494/EN50607
Max DC current consumption SCR port	W	<4.0
DC power pass from STB to input ports	V	13/18/22kHz 100mA max per port
From DC power port to input ports	V	13/18/22kHz 500mA max combined
Power supply	-	From STB or power inserter
Power (2462 available separately)	mA	500 max, 20V
Dimensions	mm	90 x 85 x 40

Multiswitch Add-on 9739



The 9739 can be used with **Quattro** or **Quad LNB** types and will output in Legacy or SCR mode.

Use the Multiswitch Add-on to change a legacy Multiswitch to a Channel Stacking Switch (CSS) without loss of existing legacy ports. Concretely, you can use the Multiswitch Add-on to upgrade your legacy Multiswitch system and make the latest generation of SCR set-top boxes (STB) available in 2 Single Family Units (SFUs) per Add-on. You can also use this Multiswitch Add-on to transform a Fiber GTU signal to a SCR GTU signal.

- No need to interrupt the trunk signal during installation.
- Make a legacy system compatible with two times 16 user bands
- Additional power supply (ref. 2462)
- Supports the following standards:
 - EN50494/SCR standard (DiSEqC 1.0)
 - EN50607/dCSS/dSCR standard (DiSEqC 2.0)
 - Simultaneous support for EN50494/EN50607 standards
 - SKY UK standard

Specifications 9739

Inputs	-	4 ports terrestrial + satellite
Input frequency	MHz	5 - 862 / 950 - 2150
STB output frequency	MHz	5 - 862 / 950 - 2150
dCSS/dSCR outputs	-	2 legacy only 2 SCR/legacy (auto detection)
dCSS/dSCR output connector	Ohm	75 F type (Female)
dCSS/dSCR UBs	-	16 per SCR output
dCSS/dSCR output level	dBµV	88
Satellite input power level	dBµV	64 to 94
Return loss	dB	≥8 (typ 12)
Tap loss SCR	dB	Not applicable, AGC (Automatic Gain Control)
Tap loss legacy	dB	0 typical
Terrestrial/Cable loss	dB	-7 typical
Band and polarity selection	-	DiSEqC 1.0 (unidirectional) DiSEqC 2.0 (bidirectional) Standard EN50494/EN50607
Max DC current consumption SCR port	W	<4.0
DC power pass from STB to input ports	V	13/18/22kHz 100mA max per port
From DC power port to input ports	V	13/18/22kHz 500mA max combined
Power supply	-	From STB or power inserter
Power (2462 available separately)	mA	500 max, 20V
Dimensions	mm	90 x 85 x 40

4/8/16-way dSCR Multiswitch 9744 - 9746 - 9748



The **974x products** are designed to support a wide range of new and existing multiswitch installations. Have a mixed network of STBs, not a problem with the Johansson SCR family of multiswitches. Auto detection of what type of STB is on the network, is built-in to all our solutions.

- 4/8/16 SCR outputs
- Up to 16 UBs per SCR output
- Auto detection for SCR and Legacy Mode
- Support all SCR Standards / compatible with all Legacy STBs
- Amplified/bypass terrestrial diplexer
- Soft power-up mode for LegacyPower diagnostics for trunk power
- Available for different operator user bands

Specifications 9744 - 9746 - 9748

			9744	9746	9748		
	Operating frequency range	MHz		950 - 2150			
	Inputs	-		4			
ш	Outputs* (Trunk)	-		4			
E -	Max. and min. input txp power level	dBµV		74 to 104			
SATELLITE	Trunk lines In to Out	dB	-2.5 max (-1.5 typical)	-4 max. (-2.5 typical)	-9 max. (-6 typical)		
ŝ	In to SCR Out gain	dB	-15 to +15 typical, AGC controlled				
	In to legacy Out gain	dB		-13 max. (-8 typical)			
	Return loss	dB		>8			
	Operating frequency range	MHz		88 - 790			
	Inputs	-		1			
RIAI	Outputs (Trunk)	-		1			
EST	Max. and min. input txp power level	dBµV		Amplified: 96			
TERRESTRIAL	Trunk lines In to Out	dB	Bypass: -7 max. (-5 typical) Amplified: +4 min. (+6 typical)	Bypass: -10 max. (-8 typical) Amplified: +1 min. (+3 typical)	Bypass: -20 max. (-16 typical) Amplified: +2 min. (+6 typical)		
	In to SCR Out gain	dB	Bypass: -23 max. (-17 typical) Amplified: -12 max. (-6 typical)	Bypass: -27 max. (-21 typical) Amplified: -16 max. (-10 typical)	Bypass: -34 max. (-24 typical) Amplified: -16 max. (-10 typical)		
	dSCR Output ports	-	4	8	16		
Ś	Supported output modes	-	SCR + Legacy + DTT/DAB/FM				
ORT	SCR mode indication	-	Multicolor/Flashing LED				
μ	SCR Output power per txp	dBµV	8	6 min. (88 typical), AGC controlle	d		
DSCR OUTPUT PORTS	SCR Channel bandwidth	MHz		46			
DO 1	SCR User bands	-		16			
SCH	SCR Standard (auto detect a switch)	-	SKY UK SCR, CENELEC E	N50494, CENELEC EN50607, Uni	versal LNB Tone & Voltage		
Δ	Legacy Output power per txp	dBµV		Up to 94, no AGC			
	DiSEqC signaling	-		DiSEqC compliant			
	DC Power connector	-	Unit can be powe	red via PWR port, trunk lines or c	outputs (all F-type)		
	Power indication	-		Green LED (front of unit)			
	Power supply voltage	VDC	10 t	o 20	10 to 20 (from STB) 11 to 20 (from PWR port)		
8	Max. power consumption	W	SCR mode: 6 (per pair of	ports) I LNB emulation mode: <2	? (per port - Ter Amp OFF)		
DC POWER	DC from trunk lines Out to In	-		Yes (not for terrestrial trunk)			
C PC	Supply current to LNB (switchable)	mA		500 (@ 20V)			
Ō	Short Circuit protection & Power on Diagnostics	-		Yes			
	Ground post	-		1			
	Operating temperature range	°C		-20 to +50 indoor housing			
	Dimensions	mm	223 x 143 x 50	223 x 223 x 50	223 x 423 x 50		

4/8-way dSCR Multiswitch 9754 - 9754A - 9758 - 9758A



We proudly present you **the next generation dSCR Multiswitches** from your market leader. These state-of-the-art dSCR Multiswitches in a compact

die-cast housing are optimized for installation in narrow spaces and will make your installation more successful.

- 4 satellite + 1 terrestrial inputs
 - Compatible with wideband LNBs (1 or 2 satellites)Compatible with 1 Quattro LNB
- Multi-standard: wideband, dSCR, dCSS, legacy, terrestrial
- 4-way (9754 9754A)
- 8-way (9758 9758A)
- 9754A and 9758A:
- A- version with active terrestrial amplifier
- Optimized performance and power consumption
- Compact die-cast housing for easy installation

Specifications 9754 - 9754A - 9758 - 9758A

		9754	9754A	9758	9758A
Trunk inputs/outputs	-		Sat.: 4 Te	err.: 1	
dSCR outputs	-	4 8			8
Frequency	MHz		Sat.: 290 - 2340 I	Terr.: 88 - 862	
Min input level SAT	dBµV		Universal LNB: 62 I V	/ideband LNB:67	
Max input level TERR	dBµV	-	Amplified: 109 Bypass: 121	-	Amplified: 109 Bypass: 121
Trunk return loss	dB	>10			
Trunk insertion loss	dB	Sat.: 2 Terr.: 1.5			
Sat positions	-	Universal LNB: 1 Wideband LNB: 2			
dSCR channel output power	dBµV	88 (AGC controlled)			
Output return loss	dB	>10			
Ferr tap loss	dB	18	Amplified: 8 Bypass: 20	22	Amplified: 12 Bypass: 24
SCR channels (16 users/output)	MHz		Between 950	and 2150	
Supported standards	-	E	EN50494 (SCD) EN50607 (SCD 2) BskyB Le	egacy
Trunk termination DC blocked required	Ohm		75 (Sat &	Terr)	
DC power via SAT trunks	V		20		
Consumption	W		10		20
Operating temperature	°C	-20 to 50, indoor housing			
Dimensions	mm	124 x	: 117 x 39	204	x 117 x 39



4/6-way dSCR Multiswitch 9774 - 9775



The 9775 has 8 satellite wideband inputs and 1 terrestrial input. This allows you to use 2 quattro LNBs or 4 wideband LNBs. The 6 SCR outputs have 10 user bands each. What makes the 9775 unique is the following: on each individual output, you can select the input and channel plan. This multiplies the available content and minimizes your equipment costs.

With the 9775, you can offer a wide range of video content in multi-dwelling units. For each single family unit, you can select a specific channel plan. When the family's preferences change, or there's a new family moving in, you can simply change the output settings. This gives you much more flexibility and you only need one multiswitch.

- 8 satellite wideband inputs

- Compatible with 4 wideband LNBs
- Compatible with 2 Quattro LNBs
- 6 SCR outputs with each 10 user bands
- 1 terrestrial input
- Channel plan can be selected on each output individually
- Ref. 9774: variant with 4 SCR outputs with each 16 user bands and auto-detection for SKY standards

Specifications 9774 - 9775

		9774	9775
Trunk inputs/outputs	-	Sat.: 8 Terr.: 1	Sat.: 8 Terr.: 1
dSCR outputs	-	4	6
User bands per output	-	16	10
Frequency	MHz	Sat.: 290 - 2340 Terr.: 88 - 862	
Input level	dBµV dBµV	Sat: 58 to 108 Terr.: 100 (amplified)	
Return loss	dB	-10	
Insertion loss	dB	Sat.: 2 Terr.: 3	
Sat positions	-	Wideband: 4 Universal: 2	
Supported LNB types	-	Quattro (LO: 9750/10600) Wideband (LO: 10410)	
dSCR channel power	dBµV	86 (AGC controlled)	
Output return loss	dB	10	
Terr output loss	dB	-20 or -8 (switchable)	
SCR channels	MHz	Configurable between 950 and 2150	
Supported standards	-	EN50494 / EN50607 / BskyB	
Trunk termination DC blocked required	Ohm	75 (Sat & Terr)	
DC supply to sat trunks from power adapter	V	20	
DC supply from sat trunks	V	20	
Max LNB current / LNB	mA	500	
DC jack 2.1mm + F con DC input	V	20	
DC power from output port	-	Yes	
Consumption	W	24	
Dimensions	mm	220 × 220 × 50	
Operating temperature	°C	-20 to 50, indoor housing	

Satellite IF Amplifier 9935



- 5 lines amplifier 4 x SAT + 1 x Cable
- Separate adjustment for gain on every line
- Fixed pre-slope for satellite and cable
- DC input (F-con) for powering trunk line amplifiers & LNB

Specifications 9935

Inputs	-	4 Sat + 1 Terr (+RP)
Outputs	-	5
Frequency range	MHz	Sat.: 950 - 2300 Terr.: 5 - 65 + 87 - 862
Gain	dB	Sat.: 22 - 28dB (sloped) Terr.: 87 - 862MHz : 20 - 27dB (sloped) Return path: -1dB
Noise figure	dB	Sat.: 5 Terr.: 6
Gain adjustment	dB	Sat.: 20 Terr.: 20
Max. Output level	dBµV	Sat.: 115dBµV (-35dB/IM3) I Terr.: RP : passive I 87 - 862MHz: 110dBµV (-60dB/IM3)
Consumption	dB	4W from 12 - 20 VDC external power supply (F-conn) or input / output
Dimensions	mm	158 x 102 x 51

Compact Satellite Convertor 9780



The 9780 is the new generation **convertor for satellite signals** to be used in MDU's. The compact plug-and-play module has a straightforward and easy configuration. Perfect for equalizing and optimizing satellite transponders as input for your optical headend.

- Programmable satellite IF convertor
- Up to 32 DVB-S/S2 transponders
- 4 satellite inputs (Quattro/Quad/Wideband LNB)
- Realtime AGC on all individual transponders
- Read-out of input level strength: no need for field strength meter
- 110 dBµV (output level)
- Auto-tuning functionality
- Can be used in Fiber Optic Sytstems with up to 128 passive splits
- SD card slot for copy configuration
- Variant with ethernet access and web interface: 9780ETH

Specifications 9780

Inputs	-	4 SAT (Wideband/Quattro/Quad)	
Outputs	-	1 main (SAT) + 1 test port (-30dB)	
SAT input frequency range	MHz	290 - 2340	
SAT output frequency range	MHz	290 - 2340	
SAT Input level	dBµV	40 - 95	
SAT output power (per transponder)	dBµV	110	
SAT output power (35dB/IM3)	dBµV	132	
SAT output level flatness	dB	<1	
SAT output level adjustment	dB	>40	
Slope adjustment	dB	15	
SAT Gain	dB	>40	
Number of transponders	-	32	
Conversion	-	Yes (all transponders)	
Transponder Bandwidth	MHz	1 - 77 (per 1 MHz steps)	
Selectivity	dB	35 (@ 1MHz)	
Return Loss	dB	10	
Auto tuning	-	Yes (incoming transponders are copied from 1 input to output)	
ESD protection	-	All inputs	
DC@ SAT input	-	13V/18V/Bypass & 0/22kHz selectable by SW	
DC Load current @ SAT input	mA	500	
SD port	-	Yes (for copy configuration)	
Operating temperature	°C	-5 to +50	
Power Supply	V	100 - 240	
Power Consumption	W	25	
Dimensions	mm	217 x 165 x 59	
Weight	kg	0.8	

SFU dCSS Switch 9725



Upgrade to Sky Q without changing your existing quadplex wall socket. The 9725 SFU dCSS Switch converts a wideband signal to dCSS so you can connect any digital Set-Top box – such as Sky Q, Sky+, FreeSat or Freeview – without changing your in-home wall socket.

- Designed for Pre-Wired dwellings with Wideband LNBs, Terrestrial and Radio antennas
- 3 inputs: 2 Satellite cables (Wideband LNB) + 1 Terrestrial cable
- 2 outputs with 16 user bands each
- Multistandard: EN50494 EN50607 SKY Legacy Terr.
- Supporting New Build Developers and also for Retro-Fitting
- Makes all digital platforms available to residents
- Upgrade to Sky $\ensuremath{\Omega}$ without changing your existing quadplex wall socket
- For indoor use and outdoor use
- KIT 9725: 9725 with Wideband LNB (ref. 9720)

Inputs	-	2 SAT + 1 Terr./FM/DAB
Outputs	-	2 (Terr. + Legacy + SCR)
Input frequency	MHz	Terr.: 5-862 SAT (wideband): 290-2340
Output frequency	MHz	5-862 + 950-2150
dCSS/dSCR output level	dBµV	85
Return loss	dB	≥8 dB (Typ 12)
Terrestrial/Cable loss	dB	-4
Power consumption	W	< 3
Max DC current consumption	-	< 230mA @ 13V
Power supply	-	From STB - To LNB
Dimensions	mm	Indoor: 65x100x30 mm outdoor: 120x115x50

Stacker Destacker 9645

Specifications 9725



The **Stacker-Destacker** is the perfect solution to upgrade an old single-cable system with a twin (or quad) LNB to be used in combination with a dual input receiver (PVR) or 2 separate single input receivers. The advantage of using the Stacker-Destacker is that you don't need an additional cable. The Stacker converts the frequencies of the second input, so it is literally stacked above the frequencies of the first input. The Destacker converts the frequencies back to the original ones.

This new version of the Stacker-Destacker doesn't need an additional power adapter by default. Thanks to the builtin attenuator with adjustment, it is protected against high input signals, avoiding saturation of the device.

- No power adapter needed! Power the device with the satellite receiver.
- Built-in switchable attenuator to protect against high input signals
- Transparent for unidirectional DiSEqC® (receive signals from up to 4 satellites)
- Wide band 5-2150 MHz to combine terrestrial signals (FM, DAB, TV)
- No additional coax cable needed between dish and receiver
- No need to replace the existing cable
- Transparent system
- No degradation of picture
- HD compliant
- Optional power adaptor only needed in extreme situations: Ref. 2452 (24 Vdc)

Satellite and dSCR Distribution



DC Power Supply 9933



- DC Power Supply with DC-jack 2.1mm

Specifications 9933(UK)

AC input	-	230 V-/50 Hz
DC output	VDC	15
Max. Output/ current	A	2
Connector	mm	Jack 2.1 (Female)
Dimensions	mm	176 x 71 x 47

Power Supply for dSCR 2460 - 2462



These **power supplies** are designed to power the trunk lines or the DC input connector.

- DC power supply with F-connector

- Powers SCR products without overloading the set-top boxes

Specifications 2460(UK) - 2462(UK)

		2460(UK)	2462(UK)
Input voltage	VAC	100 - 240	
Output voltage	VDC	20	
Output current	A	3.25	1.2
Output connector	-	F-type	
Dimensions	mm	115 x 55 x 35	90 × 90 × 35

Power Supply 2461



- Powers SCR products without overloading the set-top boxes
- Copies the set-top box voltage, tone and DiSEqC to the SCR product (EN50494 and EN50607)

Specifications 2461

Inputs	-	1
Outputs	-	2
Frequency range	MHz	950 - 2150
Insertion loss	dB	6
Return loss	dB	> 10
Input voltage	VAC	100 - 240
Output voltage	VDC	18
Output current	mA	500
Dimensions	mm	110 x 94 x 41
Supported standards	-	EN50494, EN50607

3-way dSCR Smart Splitter 4605



Standard **splitters** can give collisions when two commands come at the same time or when one of the set-top boxes uses a permanent high voltage. A smart splitter captures the commands of the different set-top boxes and serializes them to guarantee no collisions happen.

- Indoor housing
- 3-way smart splitter for dSCR application
- Support the following standards: EN50494 and EN50607
- No power adapter needed
- Buffers and sends out the different command signals

Specifications 4605

Outputs	-	3
Frequency	MHz	5 - 2150
Insertion Loss	dB	9
Return loss in/out	dB	> 10
DC power pass	mA	50 max.
Input voltage	VDC	12 min. / 20 max.
DiSEqC	-	DiSEqC compliant
SCR standards	-	EN50607 and EN50494
Dimensions	mm	114 x 56 x 35

Power Inserter 9669



The **power inserter** enables you to add DC-power on to a coaxial cable.

- dSCR power inserter for trunk powering

DiSEqC dSCR Inserter 9670



This **DiSEqC Power inserter** combines the DiSEqC commands from the STB with the power from the external power adapter.

- 9670KIT: 9670 with Power adapter (ref. 2452)

Power Inserter 9930



The 9930 is a **satellite power inserter**, which can be used to ensure a universal LNB is locked on the correct satellite band. Each of the 4 inputs can be configured to deliver the desired control signals (13/18V + 0/22 kHz). The selected control signal is indicated by a bi-color LED.

- 4 satellite inputs / 4 satellite outputs
- Frequency range: 5-2400 MHz
- Current/input: up to 350 mA
- Low insertion loss: <1 dB
- Independent satellite band for each input (indicated by bi-color LED)

Specifications 9930(UK)

Inputs	-	4
Frequency range	MHz	5 - 2400
Insertion Loss	dB	< 1
Isolation between ports	dB	> 35
Return loss	dB	> 10
Control signals	VDC	switchable: 13/18/13 + tone/18 + tone
Added power supply adapter	-	20V - 1A
Dimensions	mm	158 x 102 x 51

Line Amplifiers 9654 - 9657 - 9658







The AGC & ASC Wideband Amplifier **ref. 9657** optimizes your Wideband V/H signal in real-time. To do so, it uses Automatic Gain Control (AGC) and Automatic Slope Control (ASC). Product and output power are optimized for feeding optical transmitters.

- Compatible with Wideband LNBs
- Automatic Gain Control (AGC) and Automatic Slope Control (ASC) on both satellite lines (V/H)
- DC input (via F-conn) for powering trunk line amplifiers & LNB
- Selectable between Wideband LNB (290 2400 MHz) and Universal LNB (950 2150 MHz)

The AGC & ASC Satellite & Cable Amplifier **ref. 9658** optimizes your Wideband V/H (290-2340 MHz) and Cable (87-862MHz) signal in real-time. To do so, it uses Automatic Gain Control (AGC) and Automatic Slope Control (ASC). An ideal launch amplifier for Multiswitch systems with a Cable/Terrestrial path.

- Automatic Gain Control on all lines (V/H/Cable) and Automatic Slope Control on both satellite lines (V/H)
- DC input (via F-conn) for powering amplifier and LNB
 Selectable between Wideband LNB (290 2400 MHz) and Universal LNB (950 - 2150 MHz)

The wideband amplifier **ref. 9654** is designed for wideband applications, where satellite frequencies from 290 MHz to 2340 MHz are used. The amplifier has two inputs, one for the vertical and one for the horizontal feed. The low band and high bands are combined on one feed. This amplifier is compatible with wideband LNBs


- Separate adjustment for gain and slope on every line
- DC input (via F-conn) for powering trunk line amplifier & LNB
- Works from 12 to 20 VDC
- 290-2400 MHz

		9654	9657	9658	
Inputs	-	2 SAT (V/H)		2 SAT (V/H) + 1 Terr	
Outputs	-		2	3	
Frequency range	MHz	290-2400 (Wideband)	290-2400 (Wideband) 950-2150 (Universal)	Sat.: 290-2400 (Wideband) Sat.: 950-2150 (Universal) Terr.: 87 - 862 Return Path: 5 - 65	
Gain	dB	30	15	Sat.: 10 - 30 dB (sloped) Terr.: 5 - 25 dB	
Noise figure	dB		5		
Gain adjustment	dB	15	20 (automatic)	Sat.: 20 dB (automatic) Terr.: 20 dB	
Slope adjustment	dB	15	15 (automatic)	10 (automatic)	
Output level	dBµV	110 (-35 dB/IM3)	70* (Switch position 1 = 4 to 16 splits) 77* (Switch position 2 = 17 to 64 splits)	Sat.:113** (-35 dB/IM3) Terr.: 105**	
Consumption	-	150mA 20 VDC external power supply or input/output	250mA 12 - 20 VDC external power supply or input/output	400 mA 12 - 20 VDC external power supply or input/output	
Dimensions	mm	129 x 1	114 x 51	129 x 140 x 51	

Specifications 9654 - 9657 - 9658

* Optimized for optical systems

** Optimal to use as launch amplifier for dSCR systems



WIDE IN: D	CAVV	Тн	
	964	46 🚃	
Wideba	nd to Qu	attro Con	verter
	0 joha		
CE		Mar III XXXXXXXXXXXXXXXXXXXXXXXXXXXXXXXXX	ual/Notice:
Č€ ≝		0	
	W HL	VH	V HH

Wideband Distribution

New way of distributing signals

Wideband Satellite Distribution is a new and **more efficient** way of distributing satellite signals. While in universal LNBs, the Ku band is split in a low and high part for both vertical and horizontal polarisation, the wideband LNB converts each polarisation as a whole, leaving only 2 cables coming from the LNB. This is a much more efficient way of distribution, with the following benefits:

- Lower consumption in all products of the distribution
- Lower cost of the products
- Less cables needed, making the installation cheaper
- Less connections, which leads to a more reliable system

Wideband Satellite Distribution 9720 - 9653 - 9654 - 9646



Wideband LNB 9720

- LNB, able to receive 1 Ku satellite orbital slot
- 1 Horizontal and 1 Vertical output
- Low noise
- Output frequency range: 290-2340 MHz
- LO frequency: 10,41GHz
- 9 20 VDC / 50mA

Line Amplifier 9653

- Sloped gain for compensating coaxial cable losses
- 40-2400 MHz
- 13 18 VDC / 60mA





Trunk Amplifier 9654

- Separate adjustment for gain and slope on every line - DC input (via F-conn) for powering trunk line amplifier
- & LNB
- Works from 12 to 20 VDC
- 290-2400 MHz

Wideband to Quattro Converter 9646

CE

WIDE IN: DCAVV

H

Wideband to Quattro Converter

Manual/Notice:

0 johansson

The wideband to quattro converter (ref. 9646) makes it possible to upgrade a complete system to a wideband application, without disabling the homes that do not have wideband tuners.

- Converts a wideband LNB (V,H) into a quattro LNB (VL, HL, VH, HH)
- ideal for systems with a mix of new wideband set-top boxes and other set-top boxes

Wideband Satellite Distribution 9655 - 9656 - 9657 - 9658



AGC & ASC Wideband Amplifier 9657

- Optimized for optical systems
- Compatible with Wideband LNBs
- Automatic Gain Control (AGC) and Automatic Slope Control (ASC) on both satellite lines (V/H)
- DC input (via F-conn) for powering trunk line amplifiers & LNB




AGC & ASC Satellite & Cable Amplifier 9658

- Optimized as launch amplifier for dSCR systems
- Automatic Gain Control on all lines (V/H/Cable) and
- Automatic Slope Control on both satellite lines (V/H) - DC input (via F-conn) for powering amplifier and LNB (Optional power supply (ref. 9933))
- Selectable between Wideband LNB (290 2400 MHz) and Universal LNB (950 - 2150 MHz)

Wideband Splitter 9655

- 2-way splitter for wideband trunklines (H/V)
- Low insertion loss
- DC power pass
- 40-2400 MHz



Wideband Distribution

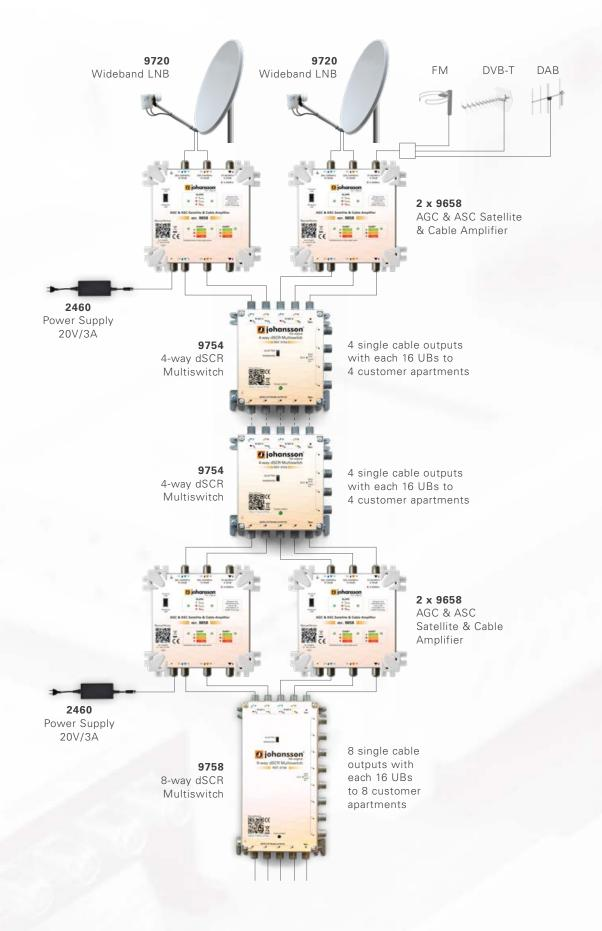


Wideband Tap 9656

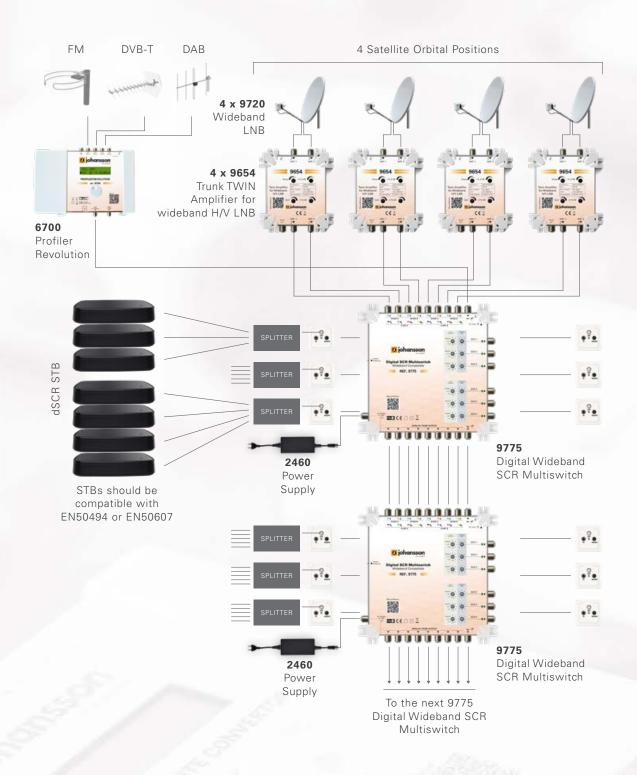
- 2-way tap for wideband trunklines (H/V)

- Low insertion los:
- DC power pass - 40-2400 MHz

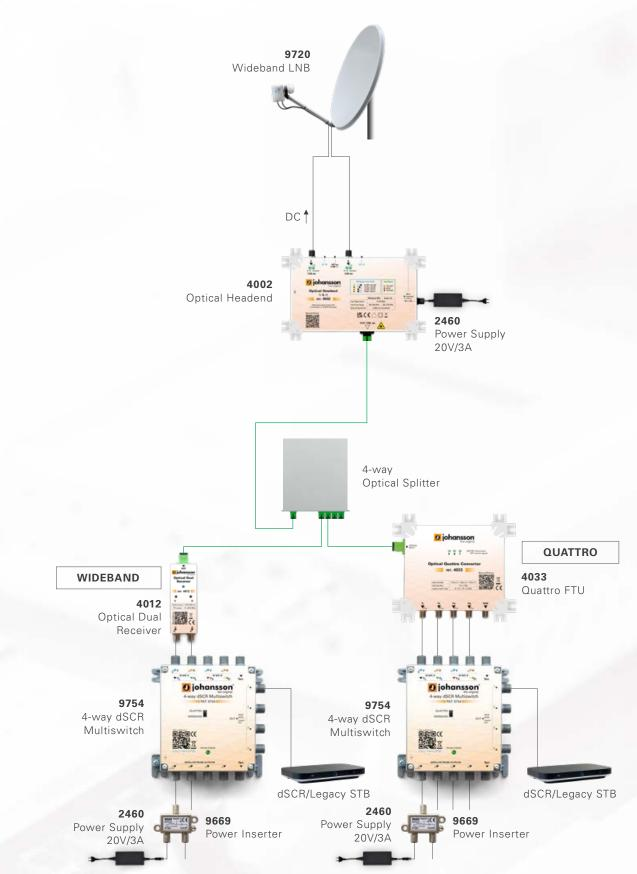
Johansson Schematics Wideband Application



Johansson Schematics Wideband Application



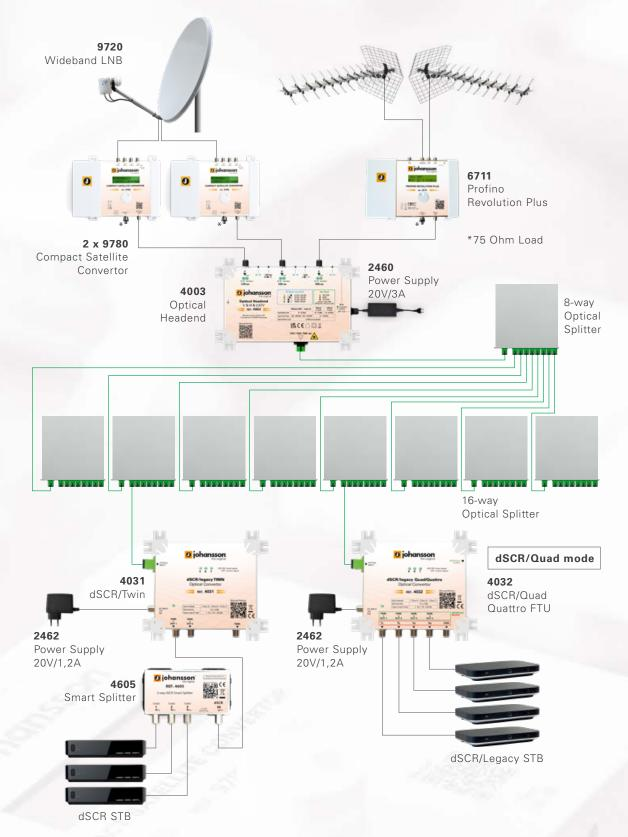
Johansson Schematics Wideband to SCR (up to 64 splits)



Wideband Distribution

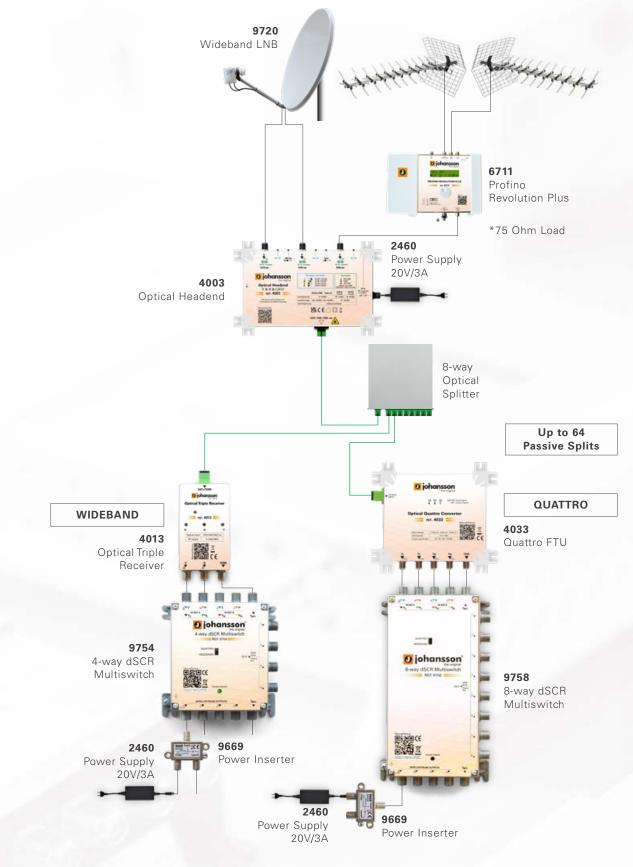
Johansson Schematics

Hybrid dSCR Solution: Wideband to SCR + Terrestrial (up to 128 splits)



Johansson Schematics

Legacy and dSCR: Wideband to SCR + Terrestrial (up to 64 splits)



Wideband Distribution

Configure your next Fiber project!

We developed an optical configurator to help you prepare your installations. The advanced but user friendly platform will give you insight in the output signal and optimal set-up of your project. In a few easy steps, you'll know how your next fiber project should be executed.



Complete your **configuration Simulate** your installation **Calculate signal quality** in your system



Get your order list

www.ucloudserver.com



Compact and Modular Headends

Wide range of headends

Without a doubt, Johansson has a nice offering of (Digital) **Compact and Modular Headends**. This versatile range consists of A/V, satellite, cable, terrestrial, HDMI solutions. With the new Remote Management Unit, control, monitoring and alarming (e-mail notifications) is possible.

Do you need qualitative and stable equipment for a small, medium-sized or big hospitality project? Well, Johansson is your best option. Because you'll be surprised how our (Digital) Compact and Modular Headends will make your project more successful!

HDMI Modulator 8201 - 8202 - 8203



HDMI to multi-standard modulator with 1 HDMI input and 1 RF input - output. Convert your local HDMI signal into an RF signal, ready for distribution over coaxial cables. Our HDMI modulators are suitable for 24/7 usage, which makes them one of the most reliable HDMI modulators on the market.

- 1 HDMI input, capable of receiving all resolutions up to 1080p60
- 1 RF input, to by-pass terrestrial or cable signals
- 1 RF output
- Perfect picture thanks to a MER comparable to other premium headend equipment
- Easy to use menu structure, in combination with the Johansson rotary/push button
- Optimized for cascading multiple modulators on your coaxial network smallest housing in its range

Specifications 8201 - 8202 - 8203

		82	01	82	202	82	03
Video resolution	-	576i up to 1080p (720p50 recommended)					
Video encoding	-		H264 / AVC				
Audio encoding	-			MPEG 1 La	ayer II / AAC		
Connector type	-			HDMI	type A		
Frequency	MHz			5 -	1218		
Loss to RF output	dB				2		
Modulated channel frequency	MHz		174 -	1218		174 -	790
Output level	dBµV		59 - 99 (a	djustable)		47 - 79 (a	djustable)
MER	dB			Тур	o. 38		
Basic configuration	-	Country	Country Output type Output frequency Output level LCN Channel Name				
Advanced configuration	-	RF I Video & Audio I SID I PMT, VPID, APID, I NIT, ONID I PDS I TS ID				ID	
Power	-	Input Voltage: 12 VDC I Consumption: 5W Typ. (6W max.) I Jack Ø 2.1 mm					
Dimensions	mm	155 x 120 x 60					
Weight	kg			C).6		
Accessories	-	12V power adapter					
HDMI MODULATOR		8201 + 8202 + 8203	8202	8202	8202	8202	8201
Output type	-	DVB-T	DVB-C	ATSC-T	ATSC-C	DTMB	ISDB-T
Bitrate	Mbps	2 -	23	2 - 15		2 - 23	
Channel bandwidth	MHz	6, 7 or 8	2 to 8		6	8	6
Constellation	-	COFDM (QPSK / 16QAM / 64 QAM	16 QAM 32 QAM 64 QAM 128 QAM 256 QAM	8VSB	64 QAM 256 QAM	QPSK QAM-4NR 16QAM 32QAM 64QAM	COFDM (QPSK / 16QAM / 64 QAM)
Other settings	-	Code rate Guard Interval 2K - 8K		-		Interleave Code rate 2K - 8K Sync frame PN phase	Code rate Guard Interval 2K - 8K



HDMI modulator

HDMI to **multi-standard modulator** with 1 HDMI input and 1 RF input - output. Convert your local HDMI signal into an RF signal, ready for distribution over coaxial cables. Our HDMI modulators are suitable for 24/7 usage, which makes them one of the most reliable HDMI modulators on the market.

HDMI Streamer 8210



The Johansson **HDMI Streamer** is designed for small to medium-sized projects. It puts an HDMI video signal on your local network. This gives the end-user the flexibility to see real-time video content on their preferred (mobile) device: smartphone, tablet, laptop or TV.

- Enable a HDMI source on your local network using the built-in webpage (HLS unicast)
- Multicast a HDMI source for an IPTV application (UDP multicast)
- Publish your live stream to an online platform (RTMP)
- HDMI loop-through for simultaneous viewing on a local $\ensuremath{\mathsf{TV}}$

Specifications 8210

Number of inputs	-	1 x HDMI
Outputs	-	1x IP Ethernet RJ-45 jack (for streaming+WebGUI) 1x HDMI (loop-through)
HDMI input	-	Video resolution : 576i up to 1080p Video encoding : H264/AVC Video bitrate Encoding: from 1 Mbps to 30Mbps Audio encoding : AAC/MPEG2 Audio bitrate Encoding 32 -192 Kbps
Streaming port	Mbps	10/100
Ethernet OTT encapsulation	-	HLS (Apple HTTP Live Streaming) (unicast)
Ethernet multicasting	-	Possible to output UDP multicast
Simultaneous users	-	Up to 50 (depending on the bitrate and the network infrastructure)
Input resolution	-	Up to 1080p60 (720p50 recommended)
Supported playback	-	All HTML 5 browsers on Android/iPhone/Mac/PC/SmartTV/ No need to install mobile application or additional software
Configuration	-	Network/login/input encoder settings/output multicast settings
Power consumption	W	5
Operating temperature	°C	0 to +50 (for indoor use only)
Dimensions	mm	155 x 120 x 60
Weight	kg	0.6
Accessory	-	12V power adapter



Titanium 4/8/8x8 8700 - 8701 - 8703



Compact headend with 4/8 tuners, 4/8 output MUXs (DVB-T/C) and 2/4 Cl slots. **Titanium** is our newest compact headend solution that is suitable for small to medium-sized budget-friendly projects.

The transmodulator with 4/8 tuners allows for very fast installation.

- Standalone frame with built-in power supply
- 8700: 4 tuners, 2 CAM, 4 MUX
- 8701: 8 tuners, 2 CAM, 4 MUX
- 8703: 8 tuners, 4 CAM, 8 MUX
- Ref. 8751 remote access with standalone RMU (page 64)

Specifications 8700 - 8701 - 8703

		8700	8701	8703
Inputs	-	4 x RF inputs		
Tuners	-	4 tuners (4 transponders) 8 tuners (8 transponders)		
Frequency range	MHz		950 - 2150	
Level	dBµV		44 to 84	
Bandwidth	MHz		36	
Modulation	-	DV	/B-S2: QPSK, 8PSK / DVB-S: QP	PSK
DC remote power at RF input	-	1	3 V/18 V/22 kHz/DiSEqC A-B-C-	D
Integrated multiswitch	-	Yes, allows flexible routing of satellite programs to multiplexes (QAM or COFDM)		
Configuration	-	Built-in webserver accessible via management port		
Encoded programs	-	From all 4 tuners. Can be routed through 1 or 2 CAMs and can be decoded using multi-service CAMs	From all 8 tuners. Can be routed through 1 or 2 CAMs and can be decoded using multi-service CAMs	From all 8 tuners. Can be routed through 1, 2 3 or 4 CAMs and can be decoded using multi-service CAMs
Outputs	-		DVB-T or DVB-C) -through	1 with 8 MUXs (DVB-T or DVB-C) + 1 loop-through
DVB-T output	Mbps		Up to 31.7 / MUX	
DVB-C output	Mbps		Up to 51.3 / MUX	
Frequency range	MHz		47-862 (1002 DVB-C)	
Output level	dBµV	69 to 84		
MER	dB	≥43		
Power consumption	W	22 (excl. external LNBs)		
Dimensions	mm	345 x 70 x 182		
Operating temperature	°C		0 to +50	



Universe (Pro 3) 8600 - 5600



Universe

The **Universal Compact Headend** (ref. 8600) enables you to receive any transponder from satellite, terrestrial or cable and put it on your coaxial and IP network.

- Receives 1 transponder from any DVB source (satellite, terrestrial or cable)
- Decrypts the PayTV channels, when a professional CAM is inserted
- Puts the demodulated transponder on your private coaxial and IP network
- Can work standalone to insert channels in your existing network
- More products can be combined to a make a complete headend:
- Cascadable inputs and outputsRemote powering capabilities
- Compatible with SD and HD, with MPEG2 and MPEG4
- Perfect picture quality thanks to a MER, comparable to premium headend equipment
- Plug&Play thanks to a built-in WebGUI



Universe Pro 3

The **rackmountable Universal Compact Headend** (ref. 5600) enables you to receive any transponder from satellite,

terrestrial or cable and put it on your coaxial and IP network.

- Receives 3 transponders from any DVB source (satellite, terrestrial or cable)
- Transport stream: SPTS/MPTS (Full MPTS from DVB input transp.)
- Supports LCN
- Plug&Play thanks to a built-in WebGUI

Specifications 8600 - 5600

		8600	5600		
Inputs	-	1 with passive loop-through (-2dB)	3		
Tuners	-	1 3			
Frequency range	MHz	42 - 2	150		
Input level	dBµV	44 tc	89		
Standard	-	DVB-S/S2 I DVE	3-T/T2 I DVB-C		
DC remote power for LNB or LNA	V mA	0/13/18/22kHz/DiSEqC 35			
Outputs	-	1 RF with passive loop-through (-2 dB)	1 RF with passive loop-through (-8 dB)		
Multiplex	-	1	3		
Frequency range	MHz	174 -	862		
Output level	dBµV	57 to 102 (adjustable)	54 to 99 (adjustable)		
Standard	-	DVB-T/ISDB-T			
MER	dB	40)		
Ethernet output	-	1 GB Ethernet	3 GB Ethernet		
Ethernet standard	-	IEEE 802.3ab 10/100/1000 Base-T			
Ethernet protocol	-	Multicast	IP / UDP		
CI Slot	-	1	3		
Input voltage	VDC	12 - 20	100 - 240, 50/60 Hz		
Power consumption	W	7 (without CAM and without remote power)	30 (without CAM and without remote power)		
DC jack	mm	Ø 2.1	-		
Powering remote units	-	Yes, 1 unit can po	ower other units		
Operating temperature	°C	0 to -	+50		
Dimensions	mm	222 x 142 x 50	19 inch x 1RU x 240		
Weight	kg	1.1	3.4		
Accessories	-	15V power adapter 1 Ethernet cable	1 Ethernet cable		

Octo AV Modulator 8180



The compact 8 channel analog modulator upconverts 8 analog CVBS signals (composite video baseband signal) independently to 8 VHF or UHF channels. It is designed for systems that have not yet switched to DVB-T.

- 8 analog inputs (each 1 video cinch + 2 audio cinch (L & R))
- Processes up to 8 analog channels (PAL, SECAM, NTSC)
- 1 RF output + 1 Test output (-30 dB)
- Easy to configure with the Johansson button and 4 digits display
- Selectable Region, Standard, Mode, Output Channel
- Adjustable RF Level, Audio Level and Video Level
- Very compact housing with detachable power supply
- Low power consumption

Standalone RMU 8751



The Standalone Remote Management Unit (RMU) enables you to remotely configure and monitor a specific headend installation. This drastically reduces on-site maintenance, saving you time and money.

The RMU is a very smart and powerful solution that connects with uCloud (www.ucloudserver.com), a server hosted by UnitronGroup. The UUI tool that runs on this server enables you to connect to any of your installations with any PC or Internet-connected device.

- Wall-mountable module
- Very simple installation (plug-and-play)
- No network knowledge needed
- Very cost-efficient solution for remote monitoring and alarming
- Compatible with Titanium

Digital Modular Headend ProFlex 5500 - 5501



The new **satellite module** has 4 inputs allowing the reception of 4 different satellite bands per module. Because the module has 8 satellite tuners and a built-in multiswitch, reception of 8 different transponders coming from any of the 4 input satellite bands is possible.

Depending on the type of configuration, up to 8 DVB-T/C multiplexes, 4 MPTS or 64 STPS streams can be distributed per module, offering you one of the most flexible and cost-efficient solutions available on the market!

- Versatile: one module for multiple applications
- Flexible: tailor-made configuration
- Future proof: confuguration upgradable
- Scalable: feature upgradable
- Feature activation can be time based
- 5501: module with up to 4 CAM slots and 8 Muxes
 Configure remotely with uCloud via RMU ref. 5951/5952 (page 64)

ProCAT 5510



The 5510 is the professional digital modular headend for cable and terrestrial signals. Perfect picture quality of demodulated transponders on IP or coax.

- Receives 1 DVB-T or DVB-C transponder

5951/5952 (page 64)

- Decrypts the PayTV channels, when a professional CAM is inserted
- Compatible with SD and HD, with MPEG2 and MPEG4
 Configure remotely with uCloud via RMU ref.

Compact and Modular Headends

Digital Modular Headend ProHDMI Streamer 5520



The 5520 is a **ProHDMI Streamer** with 4 HDMI inputs and 1 ethernet streaming port.

Stream high quality video and optimize video experience with the ProHDMI streamers.

The HDMI to IP is a professional headend encoder with 4 HDMI inputs. By changing the bitrate via the easy-to-use built-in webserver, you can optimize the video experience of your audience.

- 4 HDMI inputs per module
- 1 ethernet IP streaming port
- 1 ethernet management port for system control and configuration
- Configure remotely with uCloud via RMU ref. 5951/5952 (page 64)

ProHDMI Modulator 5530 - 5531



The **ProHDMI Modulator** with 4 HDMI inputs and 1 coaxial output port with up to 2 independent output MUXs (DVB-T/DVB-C/ATSC-T/ATSC-C/DTMB/ISDB-T). Stream high quality video and optimize video experience with the ProHDMI modulators. By changing the bitrate via the easy-to-use built-in webserver, you can optimize the video experience of your audience.

- 4 HDMI inputs per module
- 1 coaxial output port with up to 2 independent output MUXs
- 1 ethernet management port for system control and configuration
- Configure remotely with uCloud via RMU ref. 5951/5952 (page 64)

Digital Modular Headend Remote Management Unit 5951



The RMU is a very smart and powerful solution that connects with uCloud. uCloud enables you to connect to any of your installations with any PC or Internet-connected device.

- Rack-mountable module
- Very simple installation (plug-and-play)
- No network knowledge needed
- Very cost-efficient solution for remote monitoring and alarming

With uCloud, you can do the following:

- Application to manage and configure all your installations remotely
- Monitoring of modules
- Alarming
- Google Maps overview of all your installations
- One button-connect to any installation
- Add pictures and comments regarding the installation
- Safe remote access with certificates and password authentication
- Solve problems from wherever you are, no need to go on-site for headend reconfiguration

RMU Smart Power Supply 5952



- RMU with integrated power supply for redundancy
 - RMU ref. 5951 with intelligent backup power supply
 - Input: 90 to 264 VAC
 - Output: 15 VDC / 10A
 - Application to manage and configure all your installations remotely
 - Monitoring of modules and alarming
 - Use 5050W as primary power supply
 - One button-connect to any installation
 - Safe remote access with certificates and password authentication
 - Solve problems from wherever you are, no need to go on-site for headend reconfiguration

Digital Modular Headend Power Supply Unit 5050W - 5051W



- Input: 90 to 264 VAC - Output: 15VDC / 10A

- 5051W: suitable for redundancy

Specifications 5050W - 5051W

		5050W	5051W		
Input voltage	VAC	90 to 264			
Output voltage	VDC	15			
Output power	W	150	300		
Dimensions	mm	5 RU x 12 TE x 180	5 RU x 12 TE x 333		

Fan Unit 5062W



- Fan Unit for DMH products (mountable in 19" rack)
- C-Type power cord (European plug)

Specifications 5062W

Input voltage	VAC	230
Power consumption	VA	35
Weight	kg	4,9
Dimensions	mm	19" x 2 RU x 155

Digital Modular Headend 19" Sub-Rack/Mini-Rack 5065W - 5066W



- 1 power supply and up to 9 modules can be inserted (not delivered with 19" sub-rack)
- Delivered with 8 blank plates mounted




5066W

- Ideal for small projects
- Compact housing with integrated fan unit
- Wall mountable rack for up to 4 modules

Specifications 5065W - 5066W

		5065W	5066W
Number of slots	-	Up to 9 modules (+ 1 power supply unit)	Up to 4 modules (+ 1 power supply unit)
Blank plates	-	8 blank plates mounted	3 blank plates mounted
Weight	kg	4.5	2.5
Dimensions	mm	19" x 5 RU x 367	370 x 227 x 255





Amplifiers and Distribution Accessories

All about high quality TV signals

An essential part in the **distribution of TV signals** over coaxial cables is the amplifier. In domestic applications, this will typically be a masthead preamplifier while large collective installations require high-power distribution amplifiers. With the upcoming LTE (4G and 5G) signals in several countries, big disturbances will arise in the TV systems that are not LTE-protected. This is why we present a whole new range of amplifiers that makes your installations future proof, and offer you the best TV images possible!

Distribution Accessories

Johansson offers a wide range of high-quality accessories for the distribution of terrestrial, cable and satellite TV. All products are designed with the future LTE networks in mind and make sure your TV distribution system is future-proof!

Smart Amp: Auto-programming pre-amplifier KIT7473(L1/L2) - KIT7474(L1/L2)



Meet the new Johansson SMART AMP!

Combining 2, 3 or 4 TV antennas for full HDTV reception has never been so easy.

- Scans all channels, amplifies the weak signals while keeping the strong channels
- All output channels have an equal and stable output power
- Treats even the most difficult situations with adjacent channels
- Channels with the same frequency can be amplified in and re-located to the LTE band (switchable)
- Fully automatic channel scan and process function upon double power start-up.
- Fully automatic recognition of the applied country channel plan
- SAW filters for LTE (4G or 5G) protection on all inputs
- Outdoor weatherproof mast-head housing
- DC Power over coax
- All ports ESD protected



Specifications KIT7473(L1/L2) - KIT7474(L1/L2)

		KIT7473L1	KIT7474L1	KIT7473L2	KIT7474L2				
Inputs	-	3	4	3	4				
LTE rejection	-	4G (>	CH60)	5G (>CH48)					
Channel plan	-	VHF BIII + UHF Automatic channel plan selection							
LTE band rejection	dB	>40							
Output	-	1							
Output power	dBµV	90							
Frequency range	MHz	174 - 862							
LTE band Re-use	-		90MHz-862MHz) ON-OFF	L2 = CH49-69 (694MHz-862MHz) Switch ON-OFF					
Adjacent channel isolation	dB	>35							
Input sensitivity	dBµV	minimum 40							
Power	-	12V/300mA (DC over coax) (350mA - 4 in)							
Power Supply	-	External power supply (ref. 2437 - 2 out) included							
Dimensions	mm	120 x 115 x 50							
Operating temperature	°C	-20 to +50							

Power Supply 2437

Outputs	-	2
Insertion loss	dB	4.5
Isolation between outputs	dB	10
AC input voltage/Frequency/Power	-	100 - 230 V~ / 50 Hz / 6,5 W
Insulation class	-	П
Standard	-	EN50083-2
DC output voltage	VDC	12
Output current	mA	400
Mounting	-	Indoor (IP20) / wall and DIN rail horizontal/vertical
Dimensions	mm	95 x 76 x 35

Discover the SMART AMP Auto-programming pre-amplifier



Your benefits:

- Better signal quality
- More channels
- Plug & Play installation

Combining multiple terrestrial antennas for full HDTV reception in SFU is often a problem. Mostly, the signal from multiple antennas is combined using a simple splitter, but this solution doesn't work:

- Loss of 4dB (minimum) = only half the signal left when combining 2 antennas
- Channels with same Channel Number are lost
- Poor isolation between adjacent channels
- Lots of interruptions due to bad signal quality

TV viewers are looking more and more towards terrestrial TV reception. But the current situation is absolutely not optimal... So the market needs a solution that offers:

Better signal quality, more TV channels, Plug & Play installation



PATENTED PRODUCT

Multiband amplifier 7781 - 7784 - 7785



Johansson offers a new range of **multiband distribution amplifiers**. The RED compliant amplifiers are fully LTEready and have a high gain. This ensures a perfect signal quality throughout the building. The amplifiers are far more efficient than their predecessors.

- 1 input (7781), 4 inputs (7784) or 5 inputs (7785)
- Split-band amplifiers with interstage attenuators and dynamic range of 15 dB
- High gain, high output power
- High input power to ensure input overload is virtually impossible
- VDC switchable remote power
- Compact housing
- Cetachable power supply (included)
- -30 dB test output



Specifications 7781 - 7784 - 7785

		7781		77	/84		7785					
Inputs	-	Cable	BI/FM	BIII/ DAB	UHF1	UHF2	BI/FM	BIII/ DAB	UHF1	UHF2	SAT	
Frequency range	MHz	88-862 (cable) 5-65 (return path)	BI/FM: 47-108 BII/DAB: 174-240 UHF1: 470-694 or 862 (switchable) UHF2: 470-694 or 862 (switchable)				BI/FM: 47-108 BIII/DAB: 174-240 UHF1: 470-694 or 862 (switchable) UHF2: 470-694 or 862 (switchable) SAT: 950-2400					
Gain adjustment	dB	15-35 -2,5 (passive RP)	10-30	10-30	15-35	15-35	10-30	10-30	15-35	15-35	10-35	
Slope	dB	5-15 (at 15dB gain) 25-35 (at 15dB gain)								0-10		
Max. input power (-60dBc)	dBµV	100	94	92	96	96	94	92	96	96	97 (-35dBo	
Max. output power (-60dBc)	dBµV	116	118	119	118	118	118	119	118	118	115 (-35dBo	
Noise figure	dB	7	4.5	4	5.5	5.5	4.5	4	5.5	5.5	7.5	
Return loss	dB	>10										
Test Port	dB		-30									
Remote power	V	- OFF - 12V - 24V										
DC Mode	mA	- BIII/DAB: 100 UHF1: 100 UHF2: 100										
DC Mode SAT	V	OFF - 13V - 22kHz (Selection: internal, power inserter or ext							external)			
SAT remote power	mA	- 350										
RED selectivity classification	-	0 and 1										
Supply voltage	VAC	100 - 240										
Power consumption	W	8	23 29									
Dimensions	mm	217 × 165 × 59										

Wideband indoor amplifier 7720L2 - 7722L2 - 7724L2



7720L2

- 1 wideband input: 47-694 MHz (VHF-UHF)
- 2 outputs
- Adjustable gain: 13-28 dB
- Power LED indicator
- 24 Vdc switchable remote power Wall and DIN rail mountable



7722L2

- 1 input: 40-320 MHz + 470-694 MHz
- 2 outputs
- Adjustable VHF gain: 15-30 dB
- Adjustable UHF gain: 18-28 dB
- Power LED indicator
- 24 Vdc switchable remote power
- Wall and DIN rail mountable



7724L2

- 1 input: 40-320 MHz + 470-694 MHz
- 4 outputs
- Adjustable VHF gain: 13-28 dB
- Adjustable UHF gain: 15-25 dB
- Power LED indicator
- 24 Vdc switchable remote power
- Wall and DIN rail mountable

Specifications 7720L2 - 7722L2 - 7724L2

		7720L2	7722L2	7724L2	
Frequency range	MHz	47 - 694	40 - 320 + 470 - 694		
Adjustable gain	dB	13 - 28	VHF: 15-30 / UHF: 18 - 28	VHF: 13 - 28 / UHF: 15 - 25	
Noise figure	dB	4.0	0 3.0		
Max. output level*	dBµV	101	107	102	
Return loss (input/output)	dB		10		
Isolation between outputs	dB		15		
Switchable remote power	-	24 VDC / 55 mA			
Power	-	230V~/4VA 230V~ /6,9VA			
Dimensions	mm	110 x 94 x 41 137 x 92 x 42			

TV-SAT indoor amplifier 9672L2



- 1 input/2 outputs
- LTE (5G) rejection
- Adjustable gain
- Gain cable: 23 / gain SAT: 30
- Fixed slope on satellite
- DC power pass: switchableUniversal input power: 85-240V~
- . .



Specifications 9672L2

Output	-	2
Frequency range	MHz	47 - 694 / 950 - 2400
Gain	dB	Cable: 3 - 23 Sat.: 12 - 30
Slope adjustment	dB	8, fixed
Noise figure	dB	Cable: 4 Sat.: 6
Max. input level	dBµV	Cable: 90 Sat.: 98
Max. output level	dBµV	Cable: 106 (-60 dB IM3/2c) Sat.: 114 (-35 dB IM3/2c)
Isolation	dB	14
Power consumption	-	85-240 VAC / 50-60 Hz / 3 W
Selectable DC power pass	-	switchable (max. 300mA)
Dimensions	mm	137 x 92 x 42

UHF preamplifier (LTE/5G) 7322 - 7327 - 7328 - 7329



- 1 input/1 output
- LTE (4G) rejection
- Low-noise
- Power indication LED
- KIT (with power supply ref. 2436):
 - KIT7322
 - KIT7328
 - KIT7329



Specifications 7322 - 7327 - 7328

		7322	7327	7328	
Frequency range	MHz	470-790 (Ch. 21-60)			
Gain	dB	10-25	15	15-35	
Noise figure	dB	2	3.5		
Input level	dBµV	80	78	82	
Output level	dBµV	100	97	104	
Power supply	VDC	24	5-24	24	
Consumption	mA	35	20	35	
Dimensions	mm	120 x 115 x 50			

Specifications 7322L2 - 7327L2 - 7329

		7322L2	7327L2	7329	
Frequency range	MHz		470-694 (Ch. 21-48)		
Gain	dB	10-25	15	15-32	
Noise figure	dB	2.0		2.5	
Input level	dBµV	80	78	82	
Output level	dBµV	105	97	108	
Power Supply	VDC	24	5-24	24	
Consumption	mA	50	20	65	
Dimensions	mm	120 x 115 x 50			



UHF Preamplifier (LTE/5G) 7332



- 1 input/1 output
- LTE (5G) rejection
- Ultra low-noise
- 19-34 dB adjustable gain
- Power indication LED
- 12-24 VDC operating voltage
- KIT (with Power Supply ref. 2436):
 - KIT7332



Frequency range	MHz	470-694 (Ch. 21-48)
Gain	dB	19-34
Noise figure	dB	2.0
Input level	dBµV	90
Output level	dBµV	110
Power supply	VDC	12-24
Consumption	mA	110 (12V) / 60 (24V)
Dimensions	mm	120 x 115 x 50

VHF/UHF preamplifier 7411 - 7412





- 1 \times VHF (BIII/DAB) input / 1 or 2 UHF input
- 1 wideband output
- Up to 111dB μV output power
- 5-23dB adjustable gain on VHF
- 12-32dB adjustable gain on UHF
- LTE (5G) - Ultra low-noise
- Power indication LED
- 12-24 VDC operating voltage
- Wall or mast mountable

Specifications 7411 - 7412

		74	111		7412	
Inputs	-	VHF BIII/DAB	UHF Ch. 21- 48	VHF BIII/DAB	UHF1 Ch. 21- 48	UHF2 Ch. 21- 48
Frequency range	MHz	170-240	470-694	170-240	470-694	470-694
Gain	dB	5 - 23	12 - 32	5 - 23	12 - 32	12 - 32
Noise Figure	dB	2.5	1.5	2.5	1.5	1.5
Max. input level	dBµV	95	78	95	78	78
Max.output level (IM3: 2c/-60dB)	dBµV	111	108	111	108	108
Consumption	-		1,7 W /	120 mA (12V) - 70 r	nA (24V)	
Connectors	-	F				
Mounting	-	Mast or wall				
Dimensions	mm			122 x 98 x 56		

FM/DAB/UHF preamplifier (LTE/5G) 7415L2



- FM input, BIII / DAB input/UHF input
- 1 wideband output
- 12 dB gain on FM
- 15-30 dB adjustable gain on BIII / DAB
 20-35 dB adjustable gain on UHF
- LTE (5G) rejection
- Low-noise
- 24 VDC operating voltage
- Wall or mast mountable



Specifications 7415L2

Inputs	-	BII (FM)	BIII/DAB	UHF Ch. 21-48	
Frequency range	MHz	88-108	170-240	470-694	
Gain	dB	12	15-30	20-33	
Noise Figure	dB	4	2.0	3.2	
Max. input level	dBµV	99	91	84	
Max. Output level	dBµV	111	107	108	
Power supply	VDC	24			
Consumption	mA	60			
Dimensions	mm	112 x 98 x 56			



Power Supply When quality comes first

The Johansson power supplies are world-famous for its quality. Used in hundreds of thousands of households worldwide, we provide stable and high quality TV images to millions of TV viewers.

24V Power Supply 2436



- High-efficiency
- 2 outputs
- 24V stabilized
- Short-circuit protection
- Power LED indicator
- Wall or DIN-rail mountable - Horizontal/vertical DIN-rail mounting
- 2436A (Argentina version)

Specifications 2436

Outputs	-	2
Insertion loss	dB	4.5
Isolation between outputs	dB	10
AC input voltage/Frequency/Power	-	100 - 240 V~ / 50 - 60 Hz / 4.6 W
DC output voltage	VDC	24
Output current	mA	150
Mounting	-	Indoor (IP20)
Dimensions	mm	95 x 76 x 35

12V Power Supply 2437



- High-efficiency
- 2 outputs (ref. 2437)
- 12V stabilized
- Short-circuit protection
- Power LED indicator
- Wall or DIN-rail mountable
- Horizontal/vertical DIN-rail mounting
- 2437US (US version) & 2437A (Argentina version)

Outputs	-	2
Insertion loss	dB	4.5
Isolation between outputs	dB	10
AC input voltage/Frequency/Power	-	100 - 230 V~ / 50 Hz / 6,5 W
Insulation class	-	П
Standard	-	EN50083-2
DC output voltage	VDC	12
Output current	mA	400
Mounting	-	Indoor (IP20)
Dimensions	mm	95 x 76 x 35

LTE (5G) Filter 6023C48(C58)(C59)



- 30 dB LTE rejection
- In-line small housing
- Indoor use

Specifications 6023C48 - 6023C58 - 6023C59

		6023C48	6023C58	6023C59
Frequency range	MHz	5-694	5-774	5-782
Cut off channel	-	48	58	59
Insertion loss	dB		1	
LTE (4G) rejection CH50 - 69	dB	30 25		
GSM rejection	dB	25		
DC power pass	mA	500		
Connectors	-	2 x F female		
Mounting	-	Indoor Use		
Dimensions	mm		72 x 22 x 17	

LTE (5G) Filter 6024C48(FR) - 6024C58 - 6024C59



- High LTE (4G/5G) rejection
- Indoor and outdoor mountable
- Ref. 6024C48FR: filter approved by ANFR

Specifications 6024C48(FR) - 6024C58 - 6024C59

		6024C48	6024C48FR	6024C58	6024C59
Frequency range	MHz	Ę	5-694	5-774	5-782
Cut off channel	-		48	58	59
Insertion loss	dB	2.5	<1 (5 - 686 MHz) <2 (694 MHz)	2.5	2.5
LTE (4G/5G) rejection	dB	40	>5 (698 - 733 MHz) >25 (733 - 862 MHz)	45	40
GSM rejection	dB	15 >25 15			15
DC power pass	mA	500			
Connectors	-	2 x F female			
Mounting	-	Indoor/outdoor (indoor flange provided)			
Dimensions	mm	112 × 98 × 56			

LTE (5G) Filter 6040C48 - 6040C58 - 6024C59



- UHF/Tetra filter
- Indoor and outdoor mountable

Specifications 6040C48 - 6040C58 - 6040C59

		6040C48	6040C58	6040C59	
Bandwidth	MHz	470-694	470-774	470-782	
Channels	-	C21-48	C21-58	C21-59	
Insertion loss	dB	1.5			
Rejection	dB	35 30			
GSM rejection	dB	30			
DC power pass	mA	500			
Connectors	-	2 x F female			
Mounting	-	Indoor/outdoor (indoor flange provided)			
Dimensions	mm	112 x 98 x 56			

Wideband indoor splitter 4502 - 4503 - 4504 - 4506 - 4508



- 2, 3, 4, 6, 8-way wideband splitters
- Low insertion loss
- Nickel plated zinc diecast housing
- "F"-type connectors
- DC power pass from all output ports to the input port (diode protection)

Specifications 4502 - 4503 - 4504 - 4506 - 4508

		4502	4503	4504	4506	4508	
Way	-	2	3	4	6	8	
Frequency	MHz		5-2400				
Insertion loss	dB	6.5	11		16	18	
Isolation	dB	16	20				
Return loss in/out	dB		10				
DC power pass (out/in)	-	2	3	4	6	8	
Dimensions	mm	47 x 56 x 21	47 x 77 x 21		57 x 120 x 25		

TV Combiner 1269 - 1353



- Low-loss
- Indoor/outdoor use

Specifications 1269 - 1353

		1269	1353	
Inputs (DC power pass=*)	MHz	VHF: 40-230 * UHF: 470-862 *	BI-FM: 40-108 * BIII: 170-230 * UHF: 470-862 *	
Insertion loss	dB	VHF: 0.5 UHF: 1.0	BI-FM: 1.0 BIII: 1.0 UHF: 2.0	
Dimensions	mm	112 × 98 × 56		

DTT Line amplifier 7317



- Low noise UHF line amplifier
- Ideal to pump up low level signals and reject impulse noise in DTT reception
- Powered with 5-24V of DTT (DVB-T) receiver

Specifications 7317

Band	-	UHF C 21- 69
Frequency	MHz	470-862
Gain	dB	15
Noise figure	dB	2.0
Max. Output level	dBµV	102
Consumption	mA	20
Voltage supply range	V	5 to 24
Dimensions	mm	72 x 22 x 17

Satellite line amplifier 9653



- Sloped gain for compensating coaxial cable losses
- 40-2400 MHz (compatible with wideband LNB)
- 13-18 Vdc / 60 mA

Frequency range	MHz	40-2400
Gain	dB	5 (40 MHz) 20 (2340 MHz)
Noise figure	dB	7
Max. Output level	dBµV	110
Power supply	V	13-18 / 60 mA
DC power pass	mA	500 max.
Dimensions	mm	68 x 26 x 16

Twin DiSEqC multiswitch 9920



- Switch for 2 TWIN LNB's combined with terrestrial

Specifications 9920

Frequency range	MHz	Terr.: 5-790 - Sat.: 950-2150
Insertion loss	dB	Terr.: 8 max Sat.: 4 max.
Switching control	dB	Tone Burst and DiSEqC 1.0/1.1
Isolation each SAT in/out	dB	40 min
Isolation SAT/TERR	dB	30 min
Current	mA	20 mA per receiver
DC power pass on SAT inputs	mA	350 max
Dimensions	mm	112 x 98 x 56

TV Sat combiner 9501 - 9506



- Indoor/outdoor combiner
- DC power pass

Specifications 9501 - 9506

		9501	9506
Band/Insertion loss (DC power pass=*)	MHz	VHF-UHF 5-862/1 dB SAT* 950-2150 /2 dB	VHF-UHF 5-862/2 dB SAT* 950-2150 /2.5 dB
Isolation	dB	> 15 (Terr.) > 30 (Sat.)	> 15 (Terr.) > 40 (Sat.)
Mounting	-	Indoor use	Indoor and outdoor use
Dimensions	mm	61 x 51 x 16	112 x 98 x 56



Attenuator – DC Block 9609 - 9631



- Small housing

- Adjustable attenuation: 0-20 dB
- DC power pass
- Low insertion loss

Specifications 9609 - 9631

		9609	9631		
Frequency range	MHz	700 - 2150	5 - 2300		
Attenuation	dB	0-20 adjustable	1		
DC current pass	dB	yes	-		
Dimensions	mm	77 x 22 x 17			

Priority Switch 9337



- 2 input priority switch

Frequency range	MHz	950 - 2150
Insertion loss	dB	< 3.5
Isolation	dB	> 15
Signaling bypass to LNB	-	22 KHz tone and 13/18V power
Switch control	-	Priority receiver gets priority (if voltage >10V)
DC loss	V	1.0 max.
Dimensions	mm	61 x 51 x 16

Distribution Accessories Additional products

Taps

4510	1 way tap	5-2400 MHz, 10 dB
4511	1 way tap	5-2400 MHz, 15 dB
4512	1 way tap	5-2400 MHz, 20 dB
4513	1 way tap	5-2400 MHz, 25 dB
4520	2 way tap	5-2400 MHz, 10 dB
4521	2 way tap	5-2400 MHz, 15 dB
4522	2 way tap	5-2400 MHz, 20 dB
4523	2 way tap	5-2400 MHz, 25 dB
4524	2 way tap	5-2400 MHz, 30 dB
4540	4 way tap	5-2400 MHz, 12 dB
4541	4 way tap	5-2400 MHz, 15 dB
4542	4 way tap	5-2400 MHz, 20 dB
4543	4 way tap	5-2400 MHz, 25 dB
4544	4 way tap	5-2400 MHz, 30 dB
4561	6 way tap	5-2400 MHz, 15 dB
4562	6 way tap	5-2400 MHz, 20 dB
4563	6 way tap	5-2400 MHz, 25 dB
4581	8 way tap	5-2400 MHz, 15 dB
4582	8 way tap	5-2400 MHz, 20 dB
4583	8 way tap	5-2400 MHz, 25 dB

NOTES			

INDEX

Profiler Revolution		9775	31	4502	84	7722L2	73
6700	08	9780	33	4503	84	7724L2	73
6701	09	9930	38	4504	84	7781	72
6702	08	9930 UK	38	4506	84	7784	72
6711	10	9933	36	4508	84	7785	72
6713	10	9933 UK	36	4510	89	9337	88
		9935	32	4511	89	9501	86
Fiber Optical Distribution		Wideband Distrib	ution	4512 4513	89 89	9506	86 88
	45	9646	43	4513	89	9609 9631	88
4002	15	9653	43	4521	89	9653	85
4003 4005	15 15	9654	42	4522	89	9672L2	74
4005	15	9655	44	4523	89	9920	86
4008	15	9656	45	4524	89	0020	00
4011	17	9657	44	4540	89		
4012	17	9658	44	4541	89		
4013	18	9720	42	4542	89		
4031	18	5720	72	4543	89		
9657	20	Compact and Mo	dular	4544	89		
9780	20	Headends		4561	89		
5766	20	5050W	65	4562	89		
Satellite and dSCR		5051W	65	4563	89		
Distribution		5062W	65	4581	89		
2460	36	5065W	66	4582	89		
2460 UK	36	5066W	66	4583	89		
2461	37	5500	62	6023C48	82		
2462	36	5501	62	6023C58	82		
2462 UK	36	5510	62	6023C59	82		
4605	37	5520	63	6024C48	83		
9645	34	5530	63	6024C48FR	83		
9654	39	5531	63	6024C58	83		
9657	39	5600	60	6024C59	83		
9658	39	5951	64	6040C48	83		
9669	38	5952	64	6040C58	83		
9670	38	8180	61	6040C59	83		
9725	34	8201	54	7317	85		
9731	24	8202	54	7322	75		
9732	24	8203	54	7322L2	75		
9733	25	8210	56	7327	75		
9734	25	8600	60	7327L2	75		
9736	25	8700	58	7328	75		
9738	26	8701	58	7329	75		
9739	27	8703	58	7332	77		
9744	28	8751	61	7411	78		
9746	28	Ameri 146 and a second		7412	78		
9748	28	Amplifiers and Distribution Acce	ssories	7415L2	79		
9754	29			7473L1	70		
9754 A	29	1269	84	7473L2	70		
9758	29	1353	84	7474L1	70		
9758 A	29	2436	81	7474L2	70		
9774	31	2437	81	7720L2	73		





Our flexible team offers you for **every evolution** a **custom made solution**



UNITRON NV | Frankrijklaan 27 | B-8970 Poperinge | Belgium T + 32 57 33 33 63 | sales@unitrongroup.com www.unitrongroup.com